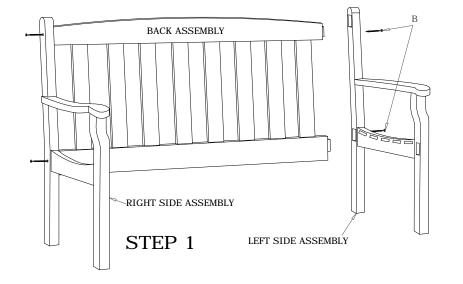
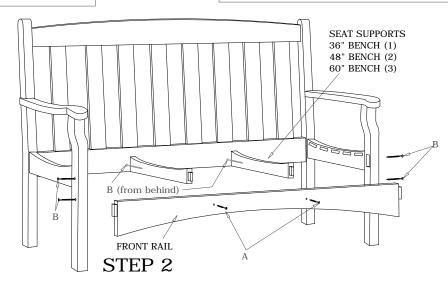
SKYLINE ROCKING BENCH

BREE**ZESTA** tm

Recycled Poly Furniture

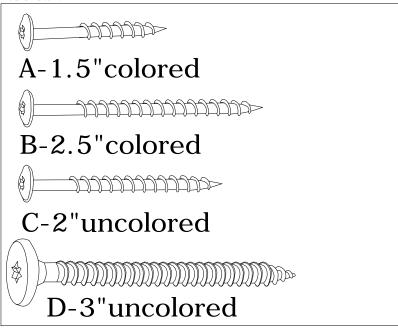
SK-0404

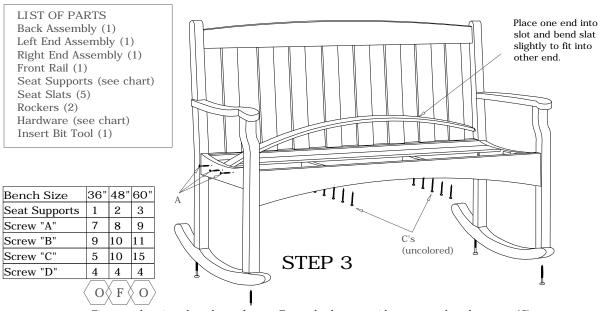




Attach Side Assemblies to Back Assemblies using screws (B) as shown.

Attach Front Rail using screws (B) with the metal support to the inside. Place Seat Supports in place and screw through Back Assembly with screws (B) and through front rail with screws (A).





Fit seat slats into bench as shown. From the bottom side use uncolored screws (C) to secure slats. Use screws (A) to attach Side Assemblies to Slats. Attach Rockers with screw (D) from bottom.